MI-PLAN IP INFLATION PLUS 7 FUND January 2022

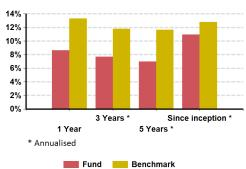
FUND INFORMATION

Inception date	31 May 2004
Sector	South African - Multi Asset - Medium Equity
Risk profile	Aggressive
Minimum investment	Lump sum: R10 000; Monthly: R1 000
Asset composition	Equity, Fixed Interest and Cash
Regulation 28	Compliant with Regulation 28
Benchmark	CPI + 7%
Fund Size	R 421,098,202
Income declaration	Quarterly (Mar / Jun / Sep / Dec)

s (Class B5):		CPU
	Mar 2021	27.94
	Jun 2021	26.48
	Sep 2021	37.53
	Dec 2021	21.91

FUND PERFORMANCE

Distribution



FUND MANAGEMENT



shedding around 9 percent in January. Increasingly hawkish tones from the Federal Reserve led to investors fearing a more rapid and potentially prolonged monetary tightening cycle. Meanwhile, growth expectations are also slowing, off a high 2021 base, and the IMF is cutting its 2022 global growth forecasts. The combination of reducing growth rates and tighter monetary conditions took its toll on risky assets, notably highly rated and valued technology stocks.

Locally, equities were less impacted and ended in positive territory. January was the odd month where the less foreign exposure, the better.

Global markets experienced a turbulent start to 2022, after ending 2021 in positive territory. The S&P500 lost 5 percent while the Nasdag was harder hit.

As the year begins, there is renewed investor interest in assets outside Developed Markets. In that space, South Africa screens well from a valuation perspective. Thus, despite some of the turbulence that has been seen in the past number of weeks, we are less interested in building up cash weights than in seeking out opportunities to put cash to work.

BCom (Hons), MBA

Tony Bell

Portfolio Manager

Vunani Fund Managers

An analysis of factors affecting the adherence to the policy objective is contained in the fund manager commentary together with performance as reported. A detailed listing of changes from the previous quarter is available on request from info@miplan.co.za or clientservices@ipmc.co.za

Collective Investment Schemes are generally medium to long term investments. The value of participatory interests or the investment may go down as well as up. Past performance is not necessarily a guide to future performance. Collective investment schemes are traded at ruling prices and can engage in borrowing and scrip lending. A schedule of fees and charges and maximum commissions is available on request from the manager. The Manager does not provide any guarantee either with respect to the capital or the return of a portfolio. The Manager retains full legal responsibility for the Fund, regardless of Co-Naming arrangements. Transaction cutoff time is 14:30 daily. Each portfolio may be closed for new investments. Valuation time is 15:00 (17h00 at quarter end). Prices are published daily and available in newspapers countrywide, as well as on request from the Manager. IP Management Company (RF) Pty Ltd is the authorised Manager of the Scheme – contact 021 673 1340 or clientservices@ipmc.co.za. Standard Bank is the trustee / custodian – contact compliance-IP@standardbank.co.za. Additional information including application forms, the annual report of the Manager and detailed holdings of the portfolio as at the last quarter end are available, free of charge, from clientservices@ipmc.co.za. IP Management Company is a member of ASISA. A statement of changes in the composition of the portfolio during the reporting period is available on request. The performance is calculated for the portfolio. The individual investor performance may differ as a result of initial fees, the actual investment date, the date of reinvestment and dividend withholding tax. The fund is invested in portfolios of collective investment for fund.

Investment management has been delegated to Vunani Fund Managers (Pty) Ltd FSP number 608 and Miplan (Pty) Ltd FSP 9383.

	JSE Code	Annual mngmnt fee (excl. VAT)	TER (%)	тс (%)	тіс (%)	NAV	Units in Issue
Class A1: LISP	PEPA1	1.25%	1.64	0.08	1.72	3,431	331,693
Class B2: Institutional	PEPB2	0.60%	0.89	0.08	0.97	3,432	376,436
Class B4: Allinshare Inc. max commission of 1.0%	PEPB4	2.25%	2.79	0.08	2.87	3,423	53,670
Class B5: Retail & Clean Class	PEPB5	0.75%	1.07	0.08	1.15	3,432	11,509,623

The Total Expense Ratio (TER) of the value of the financial product was incurred as expenses relating to the administration of the financial product. The **Transaction Cost (TC)** of the value of the financial product was incurred as costs relating to the buying and selling of assets underlying the financial product. **Total Investment Charges (TIC)** of the value of the financial product was incurred as costs relating to the time investment of the financial product. The TER period (annualised) was from 01 Jan 2019 to 31 Dec 2021

A higher TER does not necessarily imply a poor return, nor does a low TER imply a good return. The current TER may not necessarily be an accurate indication of future TER's. Transaction Costs are a necessary cost in adminstering the Financial Product and impacts Financial Product returns. It should not be considered in isolation as returns may be impacted by many other factors over time including market returns, the type of financial product, the investment decisions of the investment manager and the TER.

INVESTOR PROFILE

This fund is suitable for investors with an investment time horizon of 5 years or longer who wish to have their fund managed to a specified real return target with appropriate risk controls.

APPLICATION

The Mi-Plan IP Inflation Plus 7 Fund is a risk-managed balanced portfolio comprising a range of domestic and foreign asset classes. The fund also forms part of Mi-Plan's range of risk-controlled portfolios in a time-based process designed to integrate the portfolio construction or asset allocation framework with our proprietary financial planning software called MI-PLAN.

OBJECTIVE

The portfolio will follow an aggressive investment approach with its primary objective being to obtain a return of at least CPI Plus 7% per annum over a rolling three-year period. The investment Manager will aim to achieve a return of at least CPI over rolling 12 month periods.



MI-PLAN IP INFLATION PLUS 7 FUND

January 2022

RISK AND RETURN STATISTICS to 31 January 2022

PERFORMANCE				
	FUND	BMK	RANK	QRTL
1 Year	8.6%	13.3%	90/97	4
3 Years *	7.7%	11.8%	78/90	4
5 Years *	7.0%	11.7%	39/72	3
Since inception *	11.0%	12.8%		
Information ratio	-0.2			
Active returns (since inception)	-1.6%			
		Year Performance		mance
Highest return	2005		25.1%	
Lowest return	2008		-12.4%	

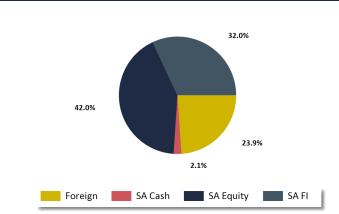
* Returns are annualised if period is longer than 12 months.

EFFECTIVE ASSET ALLOCATION

Annualised returns is the weighted average compound growth rate over the performance period measured. Fund returns shown are based on NAV-NAV unit pricings calculated from INET for a lump-sum investment with income distribution relevanted (later fees and cost)

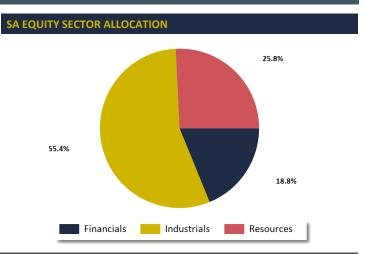
with income distribution reinvested (after fees and cost). Source for ranking and quartile: Profile Data and Financial Express. Based on B5 class.

PORTFOLIO STRUCTURE as at 31 January 2022



TOP 10 SA EQUITY HOLDINGS

	% OF EQUITY
Prosus	8.5%
Anglo American	7.7%
Growthpoint Prop Ltd	5.0%
Naspers	4.9%
Compagnie Financiere Richemont AG	4.8%
NEWGOLD	4.1%
Bidvest Group	3.9%
NEPI Rockcastle PLC	3.8%
Impala Platinum Hlds	3.7%
Northam Platinum Holdings	3.5%



CONTACT DETAILS

Anton Turpin - Managing Director info@miplan.co.za

MI-PLAN Investment Partners and IP Management Company

1st Floor Mariendahl House, Newlands-on-Main, Newlands, 7700 PO Box 23271, Claremont, 7735 Client Service (IP) T +27 21 673 1340 | Miplan +27 21 657 5960 email: <u>clientservices@ipmc.co.za</u> <u>www.MI-PLAN.co.za</u>

MI-PLAN (Pty) Ltd (Reg. No 2008/001568/07) is a licensed Financial Services Provider No. 9383 IP Management Company (RF) (Pty) Ltd (Reg. No 2007/017601/07)

Vunani Fund Managers (Pty) Ltd (Reg. No 1999/015894/07) is a licensed Financial Services Provider No. 608

The portfolio may include foreign investments and the following additional risks may apply: liquidity constraints when selling foreign investments and risk of non-settlement of trades; macroeconomic and political risks associated with the country in which the investment is made; risk of loss on foreign exchange transactions and investment valuation due to fluctuating exchange rates; risk of foreign tax being applicable; potential limitations on availability of market information which could affect the valuation and liquidity of an investment. All of these risks could affect the valuation of an investment in the fund.

Disclosure: MI-PLAN has a 37% ownership interest in IP Management Company (RF) (Pty) Ltd. IP Management is a registered Collective Investment Manager in terms of CISCA and performs administrative functions on cobranded MI-PLAN IP unit trusts for which it receives contracted fees. In terms of its licence, IP Management Company may not conduct any other business other than the business of running a Collective Investment scheme. Accordingly, all intermediary service and advice where applicable, is provided by MI-PLAN in terms of its licence for which remuneration is paid from the fees mandated in the supplemental deed and disclosed herein. MI-PLAN offers investors a unique liability matching offering that matches the client's portfolio to their unique needs as documented at www.miplan.co.za. The complexity and uniqueneess of this process and variability of each client's needs, required that technology be used to embed MI-PLAN's intellectual property in the financial service offering. In delivering this financial service, software is provided by MI-PLAN to advisers that determines a liability matched asset allocation, constructed using MI-PLAN PI funds. The design of the MI-PLAN software is based on the premise that the 25% allocated to MI-PLAN funds that provides the client with a foundation on which to choose other funds as mapped into the MI-PLAN suite of funds, that a risk of a disconnect exists between the benchmark included in the MI-PLAN Software and no obligation is placed on the advisor to offer, continue to offer, or offer to a minimum number of clients, this financial service. There are no other conditions placed on the advisors for the continued use of such technology that may influence the objective performance of the advisor's obligation is to compare this financial offering against all others and ensure it is the most appropriate for your needs.

All existing and new investors in the MI-PLAN range of collective investments are made subject to confirmation and consent that all disclosures set out at www.miplan.co.za/disclosure have been read and agreed to. Importantly, as an investor, your specific consent regarding your personal information is granted to MI-PLAN as detailed. I consent to MI-PLAN and IP Management Company using my personal information for the purpose of ensuring compliance with the Protection of Personal Information Act and sharing of personal information as set out in www.miplan.co.za/disclosure and www.ipmc.co.za/terms-and-conditions.

The EAC is a standard industry measure which has been introduced to allow you to compare the charges you incur and their impact on the investment returns over specific periods. Please visit http://www.ipmc.co.za/effectiveannual-cost to address the EAC illustrator. You can request an EAC calculation from clientservices@ipmc.co.za or call us on 021 673-1340.

ASIS₩ A MEMBER OF THE ASSOCIATION FOR SAVINGS & INVESTMENT SA



